

Tutorial

Submission via Secure File Transfer Portal

Welcome and thank you for watching the Federal Home Loan Bank of New York's tutorial on the Secure File Transfer Portal

In this tutorial we will provide a technical overview on how to utilize the portal to submit documentation for Homebuyer Dream Program® ("HDP") household Reservation and Funding Requests

Please note this tutorial is a visual presentation only



Submission via Secure File Transfer Portal

Pursuant to applicable Federal and State laws, to protect household information that may be utilized to develop a credit profile if intercepted by an unauthorized third party the FHLBNY requires that all HDP documentation be submitted through FHLBNY's Secure File Transfer System ("Online Portal")





Overview

Logging into Online Portal

Uploading your HDP Request



OVERVIEW

Member representatives listed in the
HDP Secure File Transfer Portal
Enrollment Form will receive both a
User ID and password established for
the Online Portal and must have
completed a successful test file prior to
submission of any HDP files to FHLBNY

It is the member's responsibility to advise FHLBNY of any changes in member representatives

FHLBNY utilizes a Secure File Transfer Portal for submission of household information under the Homebuyer Dream Program®

Prior to participation in the Homebuyer Dream Program, a member must execute the **HDP Secure File Transfer Enrollment Form** (HDP-002):

Each member institution is allowed up to 3 authorized users



OVERVIEW

Users are authorized to execute the Homebuyer Dream Program® Request Form (HDP-005) and submit complete household requests to the FHLBNY

Homebuyer Dream Program® household requests via the Portal are submitted as one zip file per household and must include a fully completed **Homebuyer Dream Program® Request Form** (HDP-005) in MS Excel format, containing the .xlsx file extension and all supporting documentation in PDF format



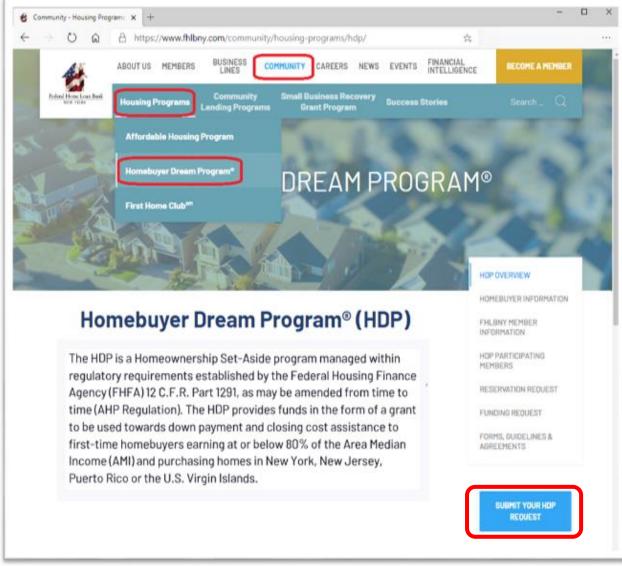
Overview

Logging into Online Portal

Uploading your HDP Request



Logging into SFTP



Members that would like to submit a
Homebuyer Dream Program® request as one zip
file per household can access the Portal by
navigating to Homebuyer Dream Program® page
on the FHLBNY website

Begin by navigation to the Community tab

Continue to Housing Programs

Continue to Homebuyer Dream Program®

The "Submit your HDP Request" icon will bring the user directly to the Online Portal log in screen



Logging into SFTP



Only authorized users can access the Online Portal and upload zipped household files to the FHLBNY

Enter the user credentials provided by the FHLBNY to enter the Online Portal

Passwords assigned to authorized users can not be personalized. If you forget your password, please email us at HDP@fhlbny.com and we will resend your password to the authorized user on file



Overview

Logging into Online Portal

Uploading your HDP Request



UPLOADING YOUR HDP REQUEST

All household requests within each zip file must contain a completed **HDP Program Request Form** (HDP-005) in its original excel file format

Supporting household documents within each zip file must be provided in PDF format

Reservation Request

- 1_Income Documents.pdf
- 2_Purchase and Sales Contract.pdf
- 3_Counseling Certificate.pdf
- 4_Homebuyer Certification.pdf
- HDP Reservation Request.xlsx

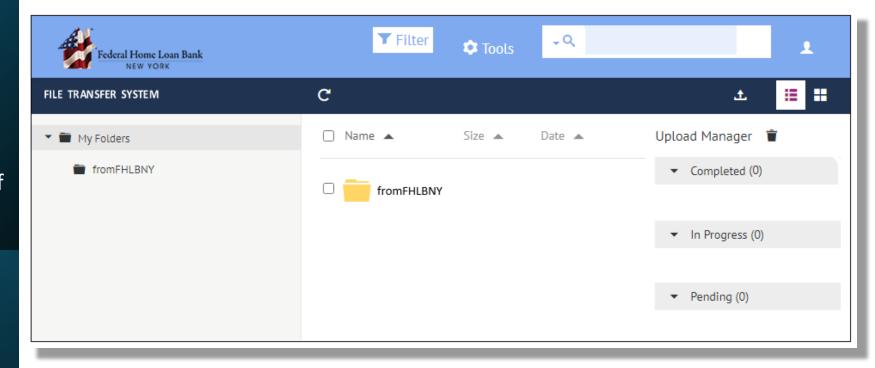
Funding Request

- 1_Retention Documents.pdf
- 2_Closing Disclosure.pdf
- 3_Certificate of Intent to Record.pdf
- HDP Funding Request.xlsx



UPLOADING YOUR HDP REQUEST

Upon successful login, the File Transfer Portal landing page will be available. The user can proceed with the upload of the file.

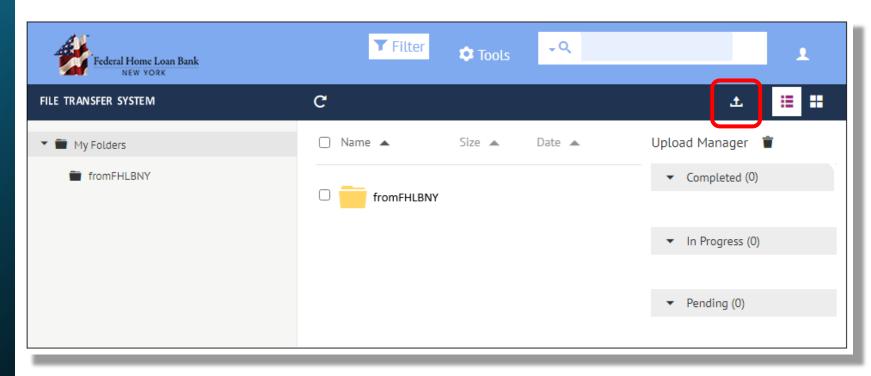


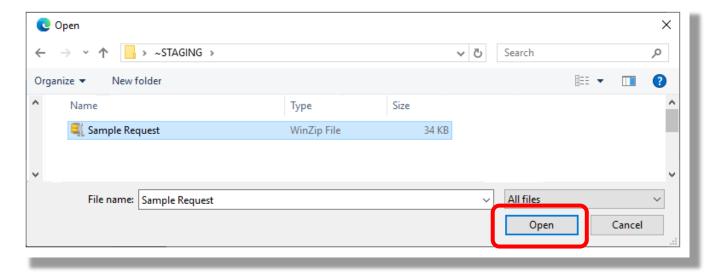


UPLOADING YOUR HDP REQUEST

To upload a file, click the Upload icon at the top right of the screen

Locate the zipped household file and choose "Open" to upload the file to FHLBNY



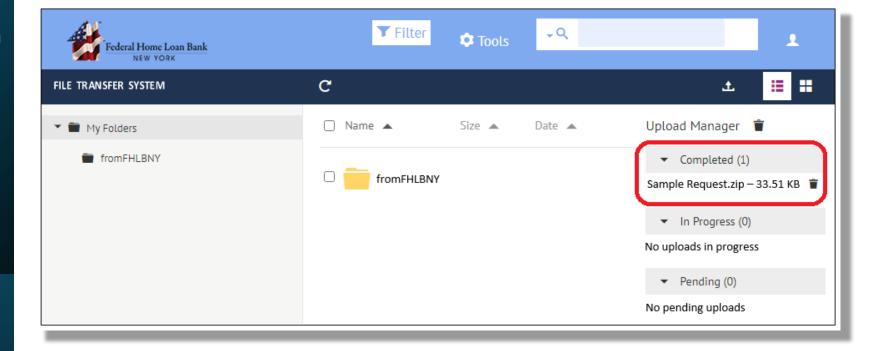




UPLOADING YOUR HDP REQUEST

The uploaded zip file will appear within the landing page of the File Transfer Portal under the "Completed" section

This section will indicate to the user the file upload was successful





Overview

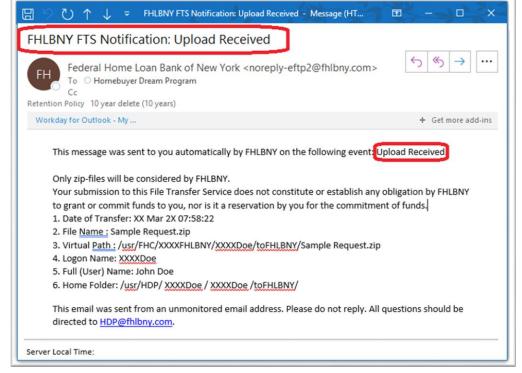
Logging into Online Portal

Uploading your HDP Request

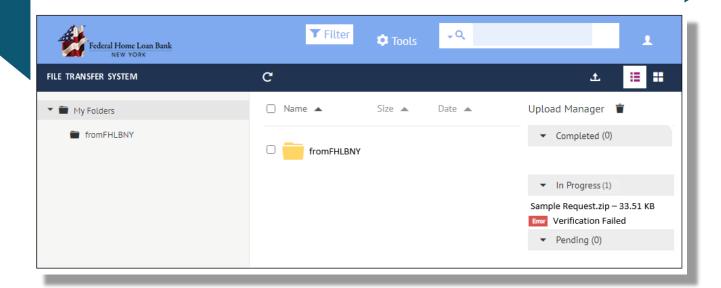


The designated user will receive an email indicating a successful upload

Upon review of the submitted household request, the FHLBNY will determine household eligibility based on Homebuyer Dream Program® requirements outlined in the HDP Guidelines and the AHP Implementation Plan







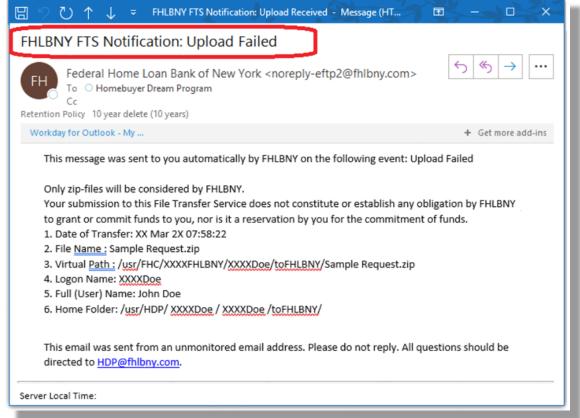
Uploading documents in a format other than the required zip file are automatically rejected

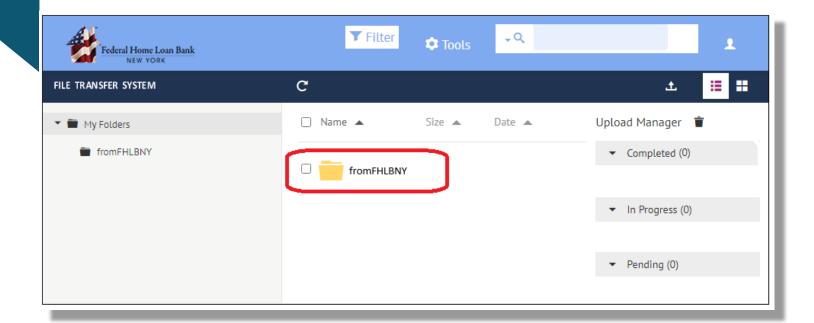
The error message that verifies submission failure is displayed within the "In Progress" section



Email notifications are provided to the user. The FHLBNY FTS notification will confirm your failed submission

Upon receipt of this email, the member is required to upload a new request





On a periodic basis, the FHLBNY will provide Pipeline Status Reports to our members via the Online Portal

Reports are uploaded into the "from FHLBNY" folder

Household files should not be uploaded by the user into this folder

Reports are deleted on a quarterly basis. It is recommended these reports be downloaded

Designated users have access to each other's folders in order to access communications and reports from the FHLBNY



www.FHLBNY.com

2023 AHP Implementation Plan

HDP Guidelines

HDP tutorials

Email us at HDP@fhlbny.com We encourage you to review the 2023 AHP Implementation Plan, the 2023 HDP Guidelines, and HDP tutorials located on our website

Thank you for viewing the Homebuyer Dream Program® tutorial. If you have any program or household specific questions, please contact us!



